# Incorporating HDL interaction in an ODE model of Atherosclerosis

Diego Lopez

Texas A&M University

July 29, 2015

Diego Lopez (TAMU)

July 29, 2015 1 / 10

• • • • • • • • • • • •

# Introduction

#### Atherosclerosis

• A disease of the arteries characterized by the inflammation of arterial walls leading to the deposition of plaques of fatty material on their inner walls.

< ロ > < 同 > < 三 > < 三

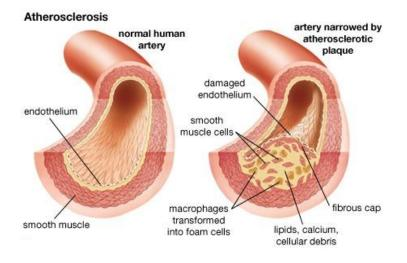
# Introduction

#### Atherosclerosis

- A disease of the arteries characterized by the inflammation of arterial walls leading to the deposition of plaques of fatty material on their inner walls.
- The medical community has long recognized the levels of different types of cholesterol in the blood plasma are directly correlated to the risk of CVDs (cardiovascular diseases) like atherosclerosis (Hao 2014). The goal of this project is to create a model that incorporates components like HDL, and to analyze the dynamics of that model to give insight into the progression of the disease.

イロト イポト イヨト イヨト

# Atherosclerotic Artery



(日) (四) (王) (王) (王)

# Types of Cholesterol Carriers

• There are five types of molecular carriers in the body.

# Types of Cholesterol Carriers

• There are five types of molecular carriers in the body.

## • LDL

• A molecule that is a combination of lipid (fat) and protein. Lipoproteins are the form in which lipids are transported in the blood. Low-density lipoprotein LDL transports cholesterol from the liver to the tissues of the body.

## • HDL

• HDL transports cholesterol from the tissues of the body to the liver, so the cholesterol can be eliminated in the bile.

(日) (同) (三) (三)

# Types of Cholesterol Carriers

• There are five types of molecular carriers in the body.

## • LDL

• A molecule that is a combination of lipid (fat) and protein. Lipoproteins are the form in which lipids are transported in the blood. Low-density lipoprotein LDL transports cholesterol from the liver to the tissues of the body.

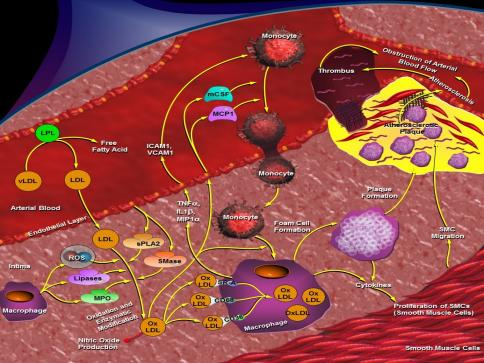
## • HDL

• HDL transports cholesterol from the tissues of the body to the liver, so the cholesterol can be eliminated in the bile.

## • VLDL, IDL, Chylomicron

• Other lipoproteins.

(日) (同) (三) (三)



#### Reverse Cholesterol Transport

Reverse cholesterol transport is a multi-step process resulting in the net movement of cholesterol from peripheral tissues back to the liver via the plasma. (Tall 1998)

#### Reverse Cholesterol Transport

Reverse cholesterol transport is a multi-step process resulting in the net movement of cholesterol from peripheral tissues back to the liver via the plasma. (Tall 1998)

- HDL plays a crucial role in RCT (Reverse Cholesterol Trasnport) (McAuley 2012).
- Studies by Annema (2012) have suggested that HDL picks up free cholesterol from foam cells and debris from inside the intima.

- **(() ) ) ( () ) ) () )** 

## Model Assumptions

Mass Action Kinetics.

・ロト ・ 日 ト ・ ヨ ト ・ ヨ ト

# Model Assumptions

- Mass Action Kinetics.
- All concentrations are positive.

イロト イヨト イヨト イヨト

# Model Assumptions

- Mass Action Kinetics.
- All concentrations are positive.
- Il coefficients are positive, constant rate coefficients.

< ロ > < 同 > < 三 > < 三

# HDL Model

## System of ODEs

$$L = I(L_B - L) - r_4 L M - d_L L \tag{1}$$

$$\dot{I} = r_{20}F - r_{18}IL_{ox}$$
 (2)

$$\dot{F} = r_{18}IL_{ox} - r_{10}FH - d_FF$$
 (3)

$$\dot{D} = d_F F - r_{17} D H \tag{4}$$

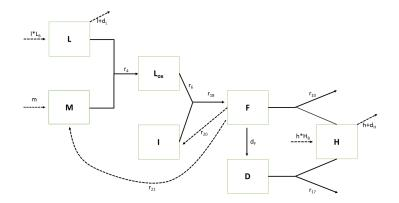
$$\dot{L}_{ox} = r_4 L M - r_6 I L_{ox} \tag{5}$$

$$\dot{M} = mM + r_{21}F - r_4LM \tag{6}$$

▲口> ▲圖> ▲屋> ▲屋>

$$\dot{H} = h(H_B - H) - r_{10}HF - r_{17}HD - d_HH$$
 (7)

# **Compartment Model**



▶ < ≣ ▶ ≣ ∽ ९ ୯ July 29, 2015 9 / 10

・ロト ・ 日 ・ ・ ヨ ・ ・ ヨ ・

- Using the system of ODEs and setting the concentration of the groups I, D, and F to zero, we can reduce the system of equations to two rational functions in terms of LDL concentration and HDL concentration.
- Plotting these functions and finding their intersection will prove that a healthy state equilibrium exists in terms of LDL and HDL concentration.
- If the healthy state equilibrium (if it exists) is linearly stable, then it proves that, for this model, the ratio of LDL and HDL in the blood is a controlling factor for the development of atherosclerosis.

・ロン ・四 ・ ・ ヨン ・ ヨン