Analysis of minimal embedding networks on an Immune System

> Antoine Marc Department of Mathematics Texas A&M University

> > Summer 2015

 Chemical reactions can be characterized as equations. These equations include variable or species, rate constants, and direction.

◆□▶ ◆□▶ ◆臣▶ ◆臣▶ 臣 の�?

- Chemical reactions can be characterized as equations. These equations include variable or species, rate constants, and direction.
- These interactions are mathematically represented by mass-action kinetics.

- Chemical reactions can be characterized as equations. These equations include variable or species, rate constants, and direction.
- These interactions are mathematically represented by mass-action kinetics.
- Def: Mass action kinetics says that the rate of a chemical reaction is proportional to the concentration of the reacting species

$$A + B \xrightarrow{k_i} C, \\ C \xrightarrow{k_j} D$$

- Chemical reactions can be characterized as equations. These equations include variable or species, rate constants, and direction.
- These interactions are mathematically represented by mass-action kinetics.
- Def: Mass action kinetics says that the rate of a chemical reaction is proportional to the concentration of the reacting species
- $A + B \xrightarrow{k_i} C, \\ C \xrightarrow{k_j} D$
- Immunology is a group, or a network, of chemical reactions that describe certain interactions between cells.



Immunology is the study of the immune system which is our natural defense mechanism against pathogen.

◆□▶ ◆□▶ ◆臣▶ ◆臣▶ 臣 の�?

Background

Immunology is the study of the immune system which is our natural defense mechanism against pathogen.

Pathogens can come in contact with our cells in two ways: extracellularly and intracellularly.

Background

- Immunology is the study of the immune system which is our natural defense mechanism against pathogen.
- Pathogens can come in contact with our cells in two ways: extracellularly and intracellularly.
- We have two different immune cells that response to these two pathogen types: B cells and T cells

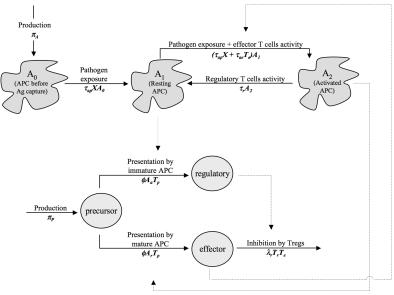


Figure: Immune System Network made by Fouchet and Regeos

Bistability, in this case, indicates tolerance of the immune system. Tolerance is a state of unresponsiveness to a substance that has the capacity to elict an immune response.

Bistability, in this case, indicates tolerance of the immune system. Tolerance is a state of unresponsiveness to a substance that has the capacity to elict an immune response.

► I want to find the cause of bistability in this network.

Bistability, in this case, indicates tolerance of the immune system. Tolerance is a state of unresponsiveness to a substance that has the capacity to elict an immune response.

- I want to find the cause of bistability in this network.
- My approach is analyzing subnetworks of the system previously shown.

- Bistability, in this case, indicates tolerance of the immune system. Tolerance is a state of unresponsiveness to a substance that has the capacity to elict an immune response.
- I want to find the cause of bistability in this network.
- My approach is analyzing subnetworks of the system previously shown.
- Joshi and Shiu, 2013: A network with inflows/outflows admits multiple steady states if and only if some embedded subnetwork admits multiple steady states.

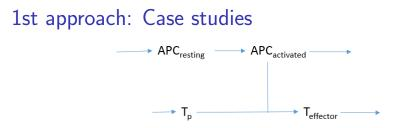


Figure: Case 1: Subnetwork of all APCs and effector T cell interaction

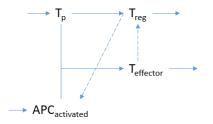


Figure: Case 2: Subnetwork of all T cell interaction with only

1st approach: Case studies

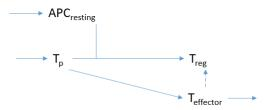


Figure: Case 3: Subnetwork of all T cells interactions with resting APC



Figure: Case 4: Subnetwork all APCs and only regulatory T cell

▲□▶ ▲圖▶ ▲臣▶ ▲臣▶ ―臣 … のへで

Results of case study

 Used CoNtRol, a web-based program that analyzes networks of chemical reactions. It analysis the network for the possibility of multiple steady states.

▲ロト ▲帰 ト ▲ ヨ ト ▲ ヨ ト ・ ヨ ・ の Q ()

Results of case study

- Used CoNtRol, a web-based program that analyzes networks of chemical reactions. It analysis the network for the possibility of multiple steady states.
- Only Case 3 and Case 4 had the possibility of bistability. They were the only cases with regulatory T cell and resting APC interaction.

Results of case study

- Used CoNtRol, a web-based program that analyzes networks of chemical reactions. It analysis the network for the possibility of multiple steady states.
- Only Case 3 and Case 4 had the possibility of bistability. They were the only cases with regulatory T cell and resting APC interaction.
- Conj: Any immunological subnetwork will be bistable if there exists a subnetwork with regulatory T cell interactions.

Making the equations: Case 4

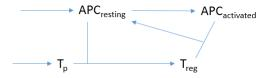


Figure: Case 4: Subnetwork of Treg on both types of APCs

Resulting system of ODEs:

$$\dot{A} = k + mBD - IA - qAC$$

 $\dot{B} = IA - mBD$
 $\dot{C} = r - qAC$
 $\dot{D} = qAC - mBD$

$$\bullet \dot{C} + \dot{D} \Rightarrow r = mB^*D^* \Rightarrow B^* = \frac{r}{mD^*}$$

$$\dot{C} + \dot{D} \Rightarrow r = mB^*D^* \Rightarrow B^* = \frac{r}{mD^*}$$
$$\dot{B} : IA^* - r = 0 \Rightarrow A^* = \frac{r}{l}$$

•
$$\dot{C} + \dot{D} \Rightarrow r = mB^*D^* \Rightarrow B^* = \frac{r}{mD^*}$$

• $\dot{B} : lA^* - r = 0 \Rightarrow A^* = \frac{r}{l}$
• $\dot{C} : r = qAC^* \Rightarrow r = q\frac{r}{l}C^* \Rightarrow C^* = \frac{l}{q}$

◆□▶ ◆□▶ ◆臣▶ ◆臣▶ 臣 の�?

•
$$\dot{C} + \dot{D} \Rightarrow r = mB^*D^* \Rightarrow B^* = \frac{r}{mD^*}$$

• $\dot{B} : lA^* - r = 0 \Rightarrow A^* = \frac{r}{l}$
• $\dot{C} : r = qAC^* \Rightarrow r = q\frac{r}{l}C^* \Rightarrow C^* = \frac{l}{q}$
• $\dot{A} = k - lA - \dot{D} \Rightarrow k - lA^* = 0 \Rightarrow A^* = \frac{k}{l}$

◆□ > ◆□ > ◆□ > ◆□ > ◆□ > ○ < ○

$$\dot{C} + \dot{D} \Rightarrow r = mB^*D^* \Rightarrow B^* = \frac{r}{mD^*}$$

$$\dot{B} : IA^* - r = 0 \Rightarrow A^* = \frac{r}{l}$$

$$\dot{C} : r = qAC^* \Rightarrow r = q\frac{r}{l}C^* \Rightarrow C^* = \frac{l}{q}$$

$$\dot{A} = k - IA - \dot{D} \Rightarrow k - IA^* = 0 \Rightarrow A^* = \frac{k}{l}$$

• k = r must hold to have any real postive steady states.

◆□▶ ◆□▶ ◆臣▶ ◆臣▶ 臣 の�?

 Usually if such a condition is necessary there must be a conservation relationship. This means that some combination of equations add up to become a constant.

 Usually if such a condition is necessary there must be a conservation relationship. This means that some combination of equations add up to become a constant.

• We know:

$$\dot{A} - \dot{D} = k - IA = r - IA$$

 $\dot{B} = IA - r$

 Usually if such a condition is necessary there must be a conservation relationship. This means that some combination of equations add up to become a constant.

We know:

$$\dot{A} - \dot{D} = k - IA = r - IA$$

 $\dot{B} = IA - r$
constant

$$\bullet \dot{A} - \dot{D} + \dot{B} = 0 \Rightarrow A^* - D^* + B^* = 0$$

 Usually if such a condition is necessary there must be a conservation relationship. This means that some combination of equations add up to become a constant.

n

► We know:

$$\dot{A} - \dot{D} = k - IA = r - IA$$

 $\dot{B} = IA - r$
► $\dot{A} - \dot{D} + \dot{B} = 0 \Rightarrow A^* - D^* + B^* = 0$

• $B^* - D^* = \text{constant}$

Graphical representation of meaning

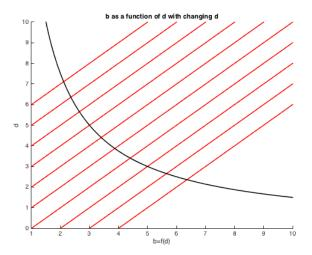


Figure: B^* as a function of D^* with A^*, C^* fixed

◆□▶ ◆□▶ ◆臣▶ ◆臣▶ 臣 の�?

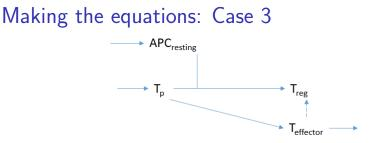


Figure: Case 3: Subnetwork of all T cells interactions with resting APC

Resulting system of ODEs:

$$\dot{A} = k + mAB$$

$$\dot{B} = p - nB - mAB$$

$$\dot{C} = mAB - oCD$$

$$\dot{D} = nB - oCD$$

$$\dot{A} \Rightarrow k = mA^*B^* \Rightarrow A^* = \frac{k}{mB^*}$$

◆□▶ ◆□▶ ◆臣▶ ◆臣▶ 臣 の�?

$$\dot{A} \Rightarrow k = mA^*B^* \Rightarrow A^* = \frac{k}{mB^*}$$
$$\dot{B} : p = B^*(mA^* - n) \Rightarrow B^* = \frac{p}{mA^* - n} \Rightarrow$$
$$\Rightarrow B^* = \frac{pB^*}{k - nB^*}$$

$$\dot{A} \Rightarrow k = mA^*B^* \Rightarrow A^* = \frac{k}{mB^*}$$
$$\dot{B} : p = B^*(mA^* - n) \Rightarrow B^* = \frac{p}{mA^* - n} \Rightarrow$$
$$\Rightarrow B^* = \frac{pB^*}{k - nB^*}$$

Replacing B with x, we get that the following polynomial equation for the solution of the steady states of B: nx² + (p - k)x = 0

$$\dot{A} \Rightarrow k = mA^*B^* \Rightarrow A^* = \frac{k}{mB^*}$$
$$\dot{B} : p = B^*(mA^* - n) \Rightarrow B^* = \frac{p}{mA^* - n} \Rightarrow$$
$$\Rightarrow B^* = \frac{pB^*}{k - nB^*}$$

► Replacing B with x, we get that the following polynomial equation for the solution of the steady states of B: $nx^2 + (p - k)x = 0$

- choose n > 0, then p < k to have a single positive solution.</p>
- choose n < 0, then k < p to have a single positive solution.

$$\dot{D}: nB^* = oC^*D^* \Rightarrow D^* = \frac{nB^*}{oC^*}$$

$$\bullet \dot{D}: nB^* = oC^*D^* \Rightarrow D^* = \frac{nB^*}{oC^*}$$

 No conservation relationship, used Matlab fsolve function to solve the system of nonlinear equations to find a unique solution.

$$\dot{D}: nB^* = oC^*D^* \Rightarrow D^* = \frac{nB^*}{oC^*}$$

 No conservation relationship, used Matlab fsolve function to solve the system of nonlinear equations to find a unique solution.

► Only one steady state occured at (A*, B*, C*, D*) = (1.59, 1.25, 0.5, 0.9).

My Matlab results showed only one unique positive steady state, but that steady state occurs at a lower value meaning there is less of a certain species.

- My Matlab results showed only one unique positive steady state, but that steady state occurs at a lower value meaning there is less of a certain species.
- CoNtRol showed that adding in outflows resulted in the loss bistability of each subnetwork, case 3 and case 4.

- My Matlab results showed only one unique positive steady state, but that steady state occurs at a lower value meaning there is less of a certain species.
- CoNtRol showed that adding in outflows resulted in the loss bistability of each subnetwork, case 3 and case 4.
- This is in accordance to recent findings in which the addition of inflows and outflows, however arbitrarily small, resulted in the loss of bistability in a chemical network. (Grinfield and Webb, 2009)

- My Matlab results showed only one unique positive steady state, but that steady state occurs at a lower value meaning there is less of a certain species.
- CoNtRol showed that adding in outflows resulted in the loss bistability of each subnetwork, case 3 and case 4.
- This is in accordance to recent findings in which the addition of inflows and outflows, however arbitrarily small, resulted in the loss of bistability in a chemical network. (Grinfield and Webb, 2009)
- That is why I ignored the outflows, because I would never be able to find the cause of the bistablity if I included outflows.

Discussion

This result was counterintuitive in the sense that these types of analysis usually end up with a theoretical proof that proves your prediction. In this case, it was the complete opposite.

Discussion

- This result was counterintuitive in the sense that these types of analysis usually end up with a theoretical proof that proves your prediction. In this case, it was the complete opposite.
- I proved any subnetwork that retains biological meaning is not bistable. There could be other subnetworks that I did not analyze that cause the bistability, but they wouldn't be biological relevant.

Discussion

- This result was counterintuitive in the sense that these types of analysis usually end up with a theoretical proof that proves your prediction. In this case, it was the complete opposite.
- I proved any subnetwork that retains biological meaning is not bistable. There could be other subnetworks that I did not analyze that cause the bistability, but they wouldn't be biological relevant.
- Ultimately, my work validates Fouchet and Regeos' model as the most concise and precise way to descibe self vs. nonself tolerance. This means that all of the interactions outlined in their model are necessary to include in a model if further research is done on the subject.