Chapter 1 Homework Problems

Compiled by Joe Kahlig

Section 1.1

Note: A^C is sometimes written as A'.

1. Use these sets to answer the following.

$$U = \{-1, 0, 1, 11, 12, 13\}$$

$$A = \{1, 11, 13\}$$

$$B = \{-1, 0, 11, 12\}$$

$$C = \{0, 1, 13\}$$

- (a) $A \cup C =$
- (b) $(B \cap A) \cup C =$
- (c) $B^{C} =$
- (d) True or False $\emptyset \in A$
- (e) True or False $C \subseteq A$

2. Using these sets, answer the following questions:

$$U = \{0, 1, 2, 3, 4, 5, 6, 7, 8, 9\}$$

$$A = \{0, 2, 4, 6, 8\}$$

$$B = \{3, 4, 5, 6, 7, 8\}$$

$$C = \{0, 2, 9\}$$

$$D = \{1, 2, 3, 4, 5, 8\}$$

$$E = \{0, 2\}$$

- (a) $(A \cup B)^C \cap D =$
- (b) $A \cap D \cap C =$
- (c) $A \cup (B \cap C^C) =$
- (d) $(D \cap A)^C \cap B =$
- (e) $A \cap B \cap E =$
- (f) $(A \cup D)^C =$
- (g) $(B \cap D^C)^C \cap A^C =$
- (h) $B \cap D^C =$
- (i) $B \cup D \cup C =$
- (j) Is $E \subseteq A$?
- (k) Is $\emptyset \in A$?
- (1) Is $4 \subseteq A$?
- (m) How many subsets does A have?
- (n) How many proper subsets does D have?
- (o) Are C and B disjoint sets?
- (p) Are A and D disjoint sets?
- 3. List all the subsets of $\{m, n, p\}$.
- 4. List all the proper subsets of $\{m, n, p\}$.
- 5. Shade the part of the Venn diagram that is represented by
 - (a) $A \cap B \cap C$
 - (b) $(A^C \cap B) \cup C$

- (c) $(A \cup B) \cap C^C$
- (d) $B \cap C^C$
- (e) $A \cap (B \cup C^C)$
- (f) $A \cap B^C \cap C^C$
- (g) $A^C \cap (B^C \cup C^C)$
- (h) $(A \cap B^C) \cup (B \cap C)$

6. Let U denote the set of all students in the business college. Let

 $A = \{x \in U \mid x \text{ had a course in Accounting}\}\$

 $E = \{x \in U \mid x \text{ had a course in Economics}\}\$

 $M = \{x \in U \mid x \text{ had a course in Marketing}\}\$

Write the set (using the set notation of \cap , \cup , and C) that represents each of the given statements.

- (a) The set of students who have had none of these courses.
- (b) The set of students who have had courses in Economics or Marketing but not Accounting.

Write a sentence that describes the set.

- (c) $A \cap E^C$
- (d) $(M \cap A^C) \cup E$

7. Let U denote the set of all students at A&M. Let

 $D = \{x \in U \mid x \text{ has a dog as a pet}\}\$

 $C = \{x \in U \mid x \text{ has a cat as a pet}\}\$

 $F = \{x \in U \mid x \text{ has a fish as a pet}\}\$

Write the set (using the set notation of \cap , \cup , and C) that represents each of the given statements.

- (a) The set of all students who have a dog or a cat as a pet but not a fish.
- (b) The set of all students who only have a dog as a pet.

Section 1.2

- 8. If n(A) = 14, $n(A \cup B) = 18$, and n(B) = 10, find the following
 - (a) How many subsets does the set A have?
 - (b) $n(A \cap B) =$
 - (c) $n(A \cap B^C) =$
- 9. Suppose $n(A \cap B) = 7$, n(B) = 12, and n(A) = 15. What is $n(A \cup B)$?
- 10. Suppose $n(A \cap B) = 7$, $n(A \cup B) = 25$, and n(A) = 15. What is n(B)?

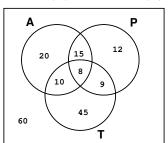
- 11. A group of sports fans were asked which of the three sports they like to watch: Football, Basketball, or Hockey. Fill in the venn diagram so that it will represent this data.
 - 8 said they watch none of these sports.
 - 15 said they watch all of these.
 - 20 said they watch basketball and hockey.
 - 23 said they only watch basketball and football.
 - 25 said they watch football and hockey.
 - 35 said they watch basketball but not hockey.
 - 75 said they watch football.
 - 44 said they watch football or hockey but not basketball.

Additional Venn Diagrams with streaming video solutions can be found on the handout section of the class web page.

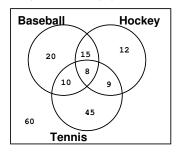
- 12. You hired a student to conduct a marketing survey. You are interested in which of these products that people buy: A, B and C. The student ticked off because you are not paying very much for this job and decided to be creative in reporting the results.
 - 42 people buy at most one of these products.
 - 25 people buy only product C.
 - 38 people buy products A and B.
 - 66 people buy product A.
 - 15 people buy all three products.
 - 18 people buy only product A and C.
 - 30 people buy product B but don't buy product C.
 - 77 people buy at least 2 of the products.
 - (a) How many people were in the survey?
 - (b) How many people bought exactly two of the products?
 - (c) How many people bought products A and B but not product C?
 - (d) $n(C \cap A^C) =$

For problems 13 and 15, use the given Venn diagrams to answer the questions.

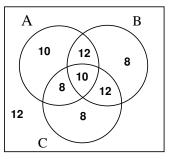
13. The Venn diagram represents the number of children who were asked which of these cartoons they watched: Animaniacs(A), Tiny Toons(T), and Pinky & the Brain(P).



- (a) How many children watch Animaniacs or Pinky & the Brain?
- (b) How many children watch Tiny Toons and Animaniacs but not Pinky & the Brain?
- (c) How many of the children watch at most two of these cartoons?
- (d) $n(T^C \cap P) =$
- 14. A group of people were surveyed on which of these three sports they watched on Tv: Hockey (H), Baseball (B), and/or Tennis (T).



- (a) How many people watched only one of these sports?
- (b) How many people watched Hockey or Tennis?
- (c) $n((B \cap T)^C \cap H) =$
- (d) $n((B \cup H)^C) =$
- 15. The results of a survey are broken down and respresented in the form of a venn diagram. The numbers represent the number of positive responses for that region.



Use this information to find the following.

- (a) $n((A \cup B) \cap C) =$
- (b) $n(A^C \cup B) =$
- (c) $n((A \cap B)^C \cap C) =$

Section 1.3

- 16. An experiment consists of tossing a fair coin and drawing a ball from a box that contains 3 red and 2 white balls.
 - (a) What is the sample space?

- (b) Give two events that are mutually exclusive for this experiment.
- 17. Seven slips of paper are numbered with a different digit from the digits 1, 2, 3, 4, 5, 6, and 7 and placed in a box. After being mixed, two slips are drawn simultaneously.
 - (a) Write out the sample space for this experiment.
 - (b) Write out the event E that both slips are marked with an odd number.
 - (c) Write out the event F that both slips are marked with an even number.
 - (d) Does $E \cup F = S$?
 - (e) Give two events that are mutually exclusive.
- 18. A jar contains the following coins: 1 penny, 2 dimes, and 3 nickels. The experiment consists of drawing two coins without replacement and find the total value, in cents, of the coins drawn. What is the sample space for this experiment?
- 19. If the experiment is to flip a coin three times, give two events of the sample space that are mutually exclusive.
- 20. A box contains 4 white balls, 2 green balls, and 1 yellow ball. The experiment is to draw two balls from the box in succession without replacement.
 - (a) What is the sample space of this experiment?
 - (b) Give the event, G, that only one green ball is drawn.
 - (c) Find an event, E, that will be mutually exclusive to G(from part b).
- 21. An experiment consists of selecting a letter at random from the letters in the word **REPRESENTATIVE** and observing the outcome.
 - (a) Describe an appropriate sample space.
 - (b) How many events does this sample space have?
 - (c) Describe the event "the letter selected was a vowel".

Section 1.4

- 22. An experiment consists of tossing a fair coin and drawing a ball from a box that contains 3 red and 2 white balls.
 - (a) Is the sample space equally likely? (explain)
 - (b) Is the sample space uniform? (explain)
- 23. An teacher looks back at a course that he has taught during the past years and has totaled up the different grades given. This information is given in the following table. Us it to answer the following questions.

Grades	A	В	С	D	F
frequency	7	20	25	17	21

- (a) If a student takes this class, what is the probability that the student makes an A or a B?
- (b) If a student takes this class, what is the probability that the student fails the class?
- 24. The table gives the results of a survey of students who were asked: How would you rate your math course? A= Awesome, B=Best class this semester, C= Cool, D= Dreadful, W= what's math.

Rating	A	В	С	D	W
Responses	25	30	40	15	100

If a student, who completed the survey, is selected at random what is the probability that they game an answer of A or B?

- 25. Ms Elliott invites 11 relatives to a party: her mother, 2 aunts, 3 uncles, 2 brothers, 1 male cousin and 2 female cousins. If the chance of any guest arriving first is equally likely, find the probability that the first guest to arrive is
 - (a) a male.
 - (b) a male or a cousin.
- 26. This table classifies the English, History, Math, and Poly Sci majors at State U according to their year. (There are no double majors.)

	Fresh.	Soph.	Jr.	Sr.	Totals
English(E)	64	35	31	41	171
History(H)	55	41	33	52	181
Math(M)	29	32	50	69	180
Poly Sci(PS)	70	33	41	37	181
Totals	218	141	155	199	713

If a student is selected at random, find the probability that

- (a) The student is a Poly Sci major and a Junior.
- (b) The student is not a Junior and is an History major.
- (c) The student is a English major or is a Senior.
- (d) The student is Sophomore or a Senior.
- 27. A poll was conducted among 300 residents of a certain city regarding tougher gun-control laws. The results of the poll are shown in the accompanying table:

	Own	Own			
	only a	only a	own	own	
	handgun	rifle	both	neither	Total
F	15	12	5	138	170
О	58	5	25	4	92
N	12	9	5	12	38
Total	85	26	35	154	300

F = Favor tougher laws

O = oppose tougher laws

N = no opinion

If one of the participants in this poll is selected at random, what is the probability that he or she

- (a) owns a handgun?
- (b) owns a handgun but not a rifle?
- (c) opposes tougher gun–control laws and owns only a handgun?
- (d) favors tougher gun-control laws or does not own a handgun?
- 28. A music store selected 1000 persons at random and surveyed them to determine a relationship between age of purchaser and monthly purchases of cds. The results are given in the table.

Monthly Purchases of CDs

Age	0	1	2	3	4 or More	Totals
Under 1	2 50	60	30	20	10	170
12-18	30	100	90	30	40	290
19-25	70	110	100	30	20	330
Over 2	5 100	50	40	10	10	210
Totals	250	320	260	90	80	1000

A person from the survey is selected at random. What is the probability that

- (a) They bought more than 2 CDs per month and are older than 18?
- (b) They bought exactly 3 cds per month or are between 12 to 18 years old.
- (c) They did not buy more than 2 cds each month.
- 29. Roll two 6-sided die, one red and the other green. Find the probability of getting
 - (a) a 4 on either die and a sum of 5.
 - (b) a 3 on either die or a sum of 4.
 - (c) a 6 on the red die and a number less than 3 on the green.
- 30. Roll a 6-sided die and a 4-sided die. Compute the probability of getting a 4 on either die or a sum of 7.

Section 1.5

- 31. The sample space of an experiment is $S = \{a, b, c, d\}$, where P(a) = 0.15, P(b) = 0.25, and P(c) = 0.4. Compute the following.
 - (a) P(d) =
 - (b) $P(\{a,b\}) =$
- 32. The sample space on an experiment is $\{a, b, c\}$, where P(a) + P(b) = .75, P(b) + P(c) = .45. Find P(a), P(b), and P(c).

33. The following is the sample space for an experiment with some of the probabilities given.

S	a	b	c	d	e
prob.	0.1	0.3			0.15

If the event $J = \{ a, b, c \}$ and that $P(J^C) = 0.4$. Find the probabilities of the other outcomes.

34. The following is the sample space for an experiment with some of the probabilities given.

S	a	b	c	d	e
prob.				0.2	0.1

If the outcomes a and b are equally likely and that the event $J = \{b, c\}$ with $P(J^C) = 0.45$. Find the probabilities of the other outcomes.

- 35. E and F are events of an experiment with sample space S. Suppose $P(E^C)=0.4, P(F)=0.35,$ and $P(E\cap F)=0.2.$ Compute
 - (a) P(E) =
 - (b) $P(F^C \cap E) =$
 - (c) $P(E^C \cup F^C) =$
- 36. E and F are events of an experiment with sample space S. Suppose $P(E^C)=0.6, P(F)=0.5, \text{ and } P(E\cup F)=0.8.$ Compute
 - (a) P(E) =
 - (b) $P(F \cap E) =$
 - (c) $P(E \cap F^C) =$
- 37. E and F are events of an experiment with sample space S. Suppose $P(E)=0.7,\ P(F^C)=0.45,\ {\rm and}\ P(E\cap F^C)=0.4.$ Compute
 - (a) P(F) =
 - (b) $P(F \cap E) =$
 - (c) $P(E^C \cup F) =$
- 38. The events E and F are mutually exclusive. If the P(E) = .25 and P(F) = .35, compute
 - (a) $P(E \cup F) =$
 - (b) $P(E \cup F^C) =$
- 39. For the following experiment, S is the sample space and A. B. and C are events.

$$S = \{s_1, s_2, s_3, s_4, s_5, s_6\}$$

- $A = \{s_1, s_2, s_4\}$
- $B = \{s_3, s_5, s_6\}$
- $C = \{s_2, s_3, s_5\}$
- $D = \{s_1, s_6\}$

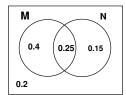
outcome	s_1	s_2	s_3	s_4	s_5	s_6
prob.	1/6	1/8	1/3	1/8	1/6	1/12

Find the following probabilities.

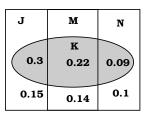
- (a) P(A) =
- (b) $P(A^C \cap C) =$
- (c) $P(C^C \cup B^C) =$
- (d) How many events does S have?
- (e) Which pair of events, A, B, C, and D, are mutually exclusive?
- 40. Among 500 freshmen pursuing a business degree at a university, 320 are enrolled in an Economics course, 225 are enrolled in a mathematics course, and 140 are enrolled in both an Economic course and a mathematics course. If a freshman is selected at random from this group, what is the probability that they are enrolled in exactly one of these courses?
- 41. If the odds that a certain painting in the National Art Gallery was painted by Vermeer are 7 to 4, what is the probability the painting was really by Vermeer?
- 42. If the odds in favor that the elevators break down are 15 to 23, What is the probability that the elevators do not break down?
- 43. If P(J) = .62 find the odds in favor of J occurring.
- 44. If the odds in favor of A are 15 to 7, find the probability that A does not occur.
- 45. The odds against E occurring are 19 to 21. Find the probability of E occurring.

Section 1.6 and 1.7

46. Use the Venn diagram to answer the following.



- (a) P(N|M) =
- (b) P(M|N) =
- 47. The Venn diagram shows three mutually exclusive events J, M, and N and a event K that intersect all three of the other events. The numbers in the sections give the probability of each section. Use the Venn Diagram to answer these questions.
 - (a) P(J|K) =
 - (b) $P(M|K^C) =$
 - (c) P(M|N) =



- 48. A mathematics professor assigns two problems for homework and knows that the probability of a student solving the first problem is 0.75, the probability of solving the second is 0.45, and the probability of solving both is 0.20.
 - (a) Edna has solved the first problem, what is the probability that she solves the second problem?
 - (b) Edna has solved the second problem, what is the probability that she does not solves the first problem?
- 49. The Science Club at the junior college (all freshmen and sophomores) has 42 students, 18 of whom are women. Seven of the students are freshmen and 1 of those is a woman. If a student is chosen at random from the club, find the probability that the student is a sophomore given the student is a man.
- 50. Refer to the chart in problem 27. One of the participants in this poll is selected at random.
 - (a) What is the probability that he or she opposes tougher gun–control laws if the person only owns a rifle?
 - (b) Knowing that the person selected owns a handgun, what is the probability that person opposes tougher gun-control laws?
- 51. Refer to the chart in problem 28. A person from the survey is selected at random.
 - (a) What is the probability that the person, who is over 25, purchases 2 cds monthly?
 - (b) What is the probability that a person who purchases less than 2 cds each month will be in the age group 19-25?
- 52. E and F are events of an experiment with sample space S. Suppose $P(E^C)=0.4,\ P(F)=0.3,\ {\rm and}\ P(E\cap F)=0.2.$ Compute
 - (a) $P(F^C|E) =$
 - (b) $P(E^C|F^C) =$
 - (c) $P(F|E^C) =$
- 53. For the following experiment, S is the sample space and A, B, and C are events.

$$S = \{s_1, s_2, s_3, s_4, s_5, s_6\}$$

$$A = \{s_1, s_2, s_4\}$$

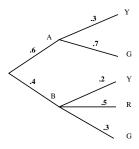
$$B = \{s_3, s_5, s_6\}$$

$$C = \{s_2, s_3, s_5\}$$

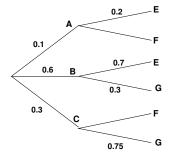
ſ	outcome	s_1	s_2	s_3	s_4	s_5	s_6
	prob.	1/6	1/8	1/3	1/8	1/6	1/12

Find the following probabilities.

- (a) $P(A^C|C) =$
- (b) P(C|B) =
- 54. Use the tree to calculate the following probabilities.



- (a) P(Y) =
- (b) $P(B \cap (R \cup Y)) =$
- (c) P(G) =
- (d) $P(B \cap R) =$
- (e) $P(A \cup G) =$
- (f) P(R|B) =
- (g) P(G|A) =
- (h) P(A|G) =
- (i) P(B|R) =
- (j) P(A|Y) =
- (k) P(A|R) =
- 55. Use the tree to compute the following.



- (a) P(E) =
- (b) $P(C \cap F) =$
- (c) P(F|A) =
- (d) P(C|G) =
- (e) Are the events E and C independent?
- (f) Are the events E and C mutually exclusive?
- (g) Are the events E and B independent?
- (h) Are the events E and B mutually exclusive?

- 56. A beautician's school is 75% female. After one month of school, 80% of the females and 45% of the males have mastered the 5 basic hair cuts. A student is selected at random.
 - (a) If the student picked has mastered the 5 basic hair cuts, what is the probability that the student in male?
 - (b) What is the probability that the student is female or has mastered the 5 basic hair cuts?
- 57. A box with 80 squirt guns, of which 20 leak. A small group of children come up and buy 6 squirt guns. What is the probability that the second child has a leaky gun given the third child doesn't have a leaky gun?
- 58. Sixty percent of the toasters in a warehouse come from the Hot-Slice Co., and of those toasters, 3% are defective; 40% come from the Warm Morning Co., and of those 5% are defective. What percentage of the toasters in the warehouse are not defective?
- 59. In a major city, 70% of the drivers are older than 25 years, and 12% of them will have a traffic violation during the next year. Of the drivers 25 years and younger, 28% of them will have a traffic violation during the next year.
 - (a) A driver is charged with a traffic violation. Find the probability that the driver is older than 25.
 - (b) Find the probability that a driver will be charged with a traffic violation during the next year.
- 60. It is known from past experience that the probability that a new worker who has attended the company's training program will meet the production quota is 90%; whereas, a new worker who has not attended the company's training program will meet the production quota is 45%. Seventy-five percent of all new workers attend the training program.
 - (a) A new worker is selected at random and is meeting the production quota, what is the probability that the worker attended the training program?
 - (b) A new worker is selected at random, What is the probability that a the worker is not meeting the production quota and did not attend the training program.
- 61. There are three urns: urn A has 3 red marbles and 4 yellow marbles, urn B has 1 red marble and 3 white marbles, and urn C has 2 red marbles and 3 white marbles. A die is rolled; if a 1 occurs, then a marble is selected from urn A; if a 2 or 3 occurs, then a marble is selected from urn B; otherwise a marble is selected from urn C.
 - (a) Find the probability that the marble is white and is from urn C.
 - (b) Find the probability that a red marble was drawn from urn B.

- 62. Your draw 5 cards from a standard deck of cards. What is the probability that the 5th card is a heart if the first card was a diamond and the third card was a club?
- 63. A standard deck of cards is shuffled and 10 cards are placed on the table in a row. Your pest of a younger brother turns up these cards before you could stop him: 2nd card—Ace of clubs; 4th card—3 of diamonds, 5th card—3 of clubs, 7th card—king of hearts; 9th card—queen of spades; and 10th card—nine of clubs. Knowing the cards that Pest turned over,
 - (a) What is the probability that the first card is a heart?
 - (b) What is the probability that the third card is an Ace?
 - (c) What is the probability that the seventh card is a Jack?
- 64. You have a standard deck of cards. It has been well shuffled and cards are drawn one at a time without replacement. What are the odds in favor of the 5th card drawn being a Heart if it was known that the first card was the Ace of hearts, the second card was a club and the fourth card was the 2 of spades?
- 65. Students are randomly selected from a class one at a time and sent out of the room. This process is continued until a freshman is sent out of the room. The class has 3 freshman, 3 sophomores and 2 juniors. Compute the probability that two students are sent out of the room.
- 66. A box has 2 red balls, 5 green balls and 2 yellow balls. Balls are drawn from the box, one at a time without replacement, until a green ball is drawn.
 - (a) What is the probability that three balls were drawn?
 - (b) What is the probability that 6 balls were drawn?
- 67. A company manufactures integrated chips on silicon chips at two different plants: X and Y. 70% of the chips produced for this company come from plant X. It has been determined that plant X has a defect rate of 2% and plant Y has a defective rate of 10%.
 - (a) A chip is selected at random, what is the probability that it is not defective.
 - (b) What is the probability that a defective chip came from plant Y?
 - (c) what is the probability that the chip selected was defective and came from plant Y?
- 68. An automobile manufacturer obtains the computer chips used to regulate fuel consumption in its automobiles from three different firms: A, B, and C. The quality-control department of the company has determined that 2% of the chips produced by firm A are defective, 6% of those produced by firm B are defective, and 9% of those produced by firm C are defective. Firms A, B, and C supply 30%, 20% and 50%, respectively, of the chips used by the company. A chip is selected at random,

- (a) What is the probability that the chip will have come from Firm C or Firm B and not be defective?
- (b) What is the probability that a chip from company C will not be defective?
- (c) What is the probability that the defective chip will come from Firm A?
- 69. Roll a 6-sided die and a 4-sided die. Find the probability of
 - (a) Getting a 3 or a 4 on the six sided die if the sum was greater than 5.
 - (b) Getting an odd sum greater than 6 if a 4 is on either of the dice.
 - (c) Getting a sum of 4 given that the sum is at most 6.
 - (d) Getting a sum of 4 given that the roll was a "double" (two identical numbers).
- 70. You have two bags. The first bag (Bag #1) has 3 red marbles and 5 black marbles. The second bag (Bag #2) has 4 red marbles and 7 black marbles. Draw one marble from the first bag, put into the second bag, and then draw 1 marble from the second bag.
 - (a) Draw a probability tree for this problem.
 - (b) Find the probability a black marble is drawn in the second draw.
 - (c) Find the probability of a red marble from the second bag if a black marble was drawn from the first bag.
 - (d) Find the probability of the transferred marble was red if the second marble drawn was black.
 - (e) Find the probability of a red marble from the first bag if a red marble was drawn from the second bag.
- 71. You have two bags. The first bag (Bag #1) has 3 red marbles and 5 black marbles. The second bag (Bag #2) has 4 red marbles and 7 black marbles. Draw two marbles from the first bag, put them into the second bag, and then draw 1 marble from the second bag.

Find the following.

- (a) Draw a probability tree for this problem.
- (b) Find the probability that of the three balls drawn that exactly two were black.
- (c) Find the probability of drawing a black marble from the second bag and two red marbles from the first bag.
- (d) Find the probability of drawing a red marble from the second bag provided that 1 red and 1 black are drawn from the first bag.
- (e) Find the probability that 1 red and 1 black are drawn from the first bag provided that a red marble was drawn from the second bag.

- (f) Find the probability that at least one red ball was transferred if a red ball was drawn from the second bag.
- 72. In a group of college students, 60 males and 75 females, 35% of the males and 40% of the females are from out of state. A student is randomly selected.
 - (a) Find the probability that guy is not from out of state.
 - (b) Find the probability that the out of state student is a female.
 - (c) Are the events F={a female is selected} and O={out of state student} independent from each other? Justify your answer.
- 73. Based on data obtained from the National Institute of Dental Research, it has been determined that 46% of 12-year-olds have never had a cavity, 26% of 13-year-olds have never had a cavity, and 14% of 14-year-olds have never had a cavity. A child is selected at random from a group of 24 junior high school students comprising six 12-year-olds, eight 13-year-olds, and ten 14-year-olds.
 - (a) If this child does not have a cavity, what is the probability that this child is 14-years old?
 - (b) Let E be the event a 13-year-old is selected and F be the event the kid had a cavity. Are these events independent.
- 74. E and F are independent events of an experiment with sample space S. Suppose $P(E^C)=0.4$ and P(F)=0.3. Compute
 - (a) $P(E \cap F) =$
 - (b) $P(E \cup F) =$
- 75. The odds in favor of E occurring are 2 to 7 and the odds in favor of F occurring are 10 to 19. If E and F are independent events, find the probability that E and F both occur.
- 76. Bob has two boxes with the contents of the boxes listed in the table. If he draws one ball from each box, what is the probability that they are both the same color.

Box A	Box B
3 red	7 red
4 green	5 green
	1 purple

- 77. Acme, Inc., has two photocopy machines A and B. The probability that a given machine will break down on a particular day is P(A) = .02 and P(B) = .03. Assuming independence, what is the probability on a particular day that
 - (a) Exactly one machine will break down.
 - (b) Both machines will not break down.

78. A jewel box contains four rings: one has a diamond and an emerald one has a diamond and a ruby one has a ruby and an emerald one has pearls

A ring is selected at random from the box. Let the event E be "a ring has a diamond" and let the event F be "a ring has a ruby". Show that these events are or are not independent.

- 79. A kennel raises purebred dogs. Several litters from one dog produced 16 puppies with the following markings: Five had a white mark only on the head. three had a white mark only on the forelegs. three had a white mark on both head and forelegs The rest had neither mark.
 - Determine whether the events "white mark on the head" and "white mark on the forelegs" are independent or not.
- 80. A retailer receives a shipment of TV sets from two different, independent companies. The first shipment, from company A, is known historically to be 7.5% defective. The second, from company B, is known to be 13% defective. If one item is selected from each shipment, what is the probability of selecting one good TV and one defective TV?
- 81. CopyMax has three photocopy machines A, B, and C. The probability that a given machine will break down on a particular day is P(A) = 1/10 P(B) = 3/20 P(C) = 8/15 Assuming independence, what is the probability on a
 - (a) None of the machines break down?

particular day that:

(b) Only one of the machines breaks down.