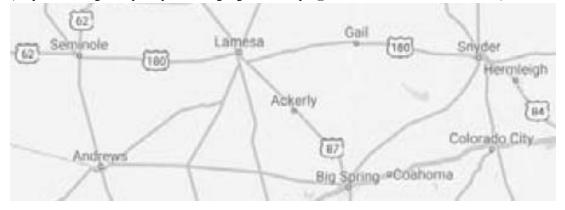
CHAPTER 1 – URBAN SERVICES

A *graph* is a collection of one or more points (*vertices*). *Edges* connect vertices. A *loop* is an edge that connects a vertex to itself. A *simple graph* contains no loops. Two different vertices are *adjacent* if they are connected by an edge. The *valence* or *degree* of a vertex is the number of ends of edges at the vertex.

Examples of graphs:

Use the map below to represent the cities you see and the main roads that connect them as a simple graph. What cities are adjacent to Lamesa?

(Map from Google Maps https://www.google.com/maps/@31.9565757,-101.2671841,8.25z)



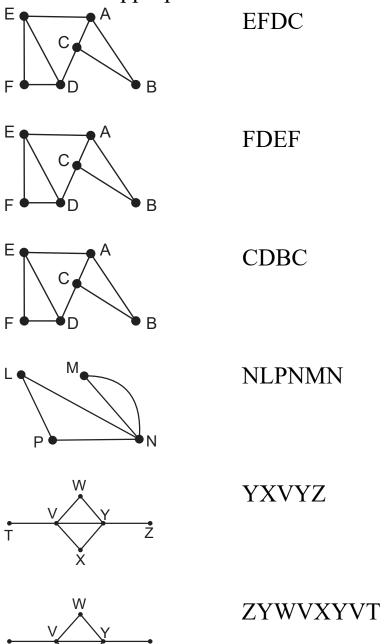
A *path* is a connected sequence of edges showing a route on a graph. It is named using the list of adjacent vertices that create the edges.

A path that uses every edge exactly once is an *Euler path*.

If the path ends at the same vertex it started at, it is a *circuit*.

A circuit that uses every edge exactly once is an Euler circuit.

Classify the list of vertices for the graphs below with the most precise term that is appropriate.



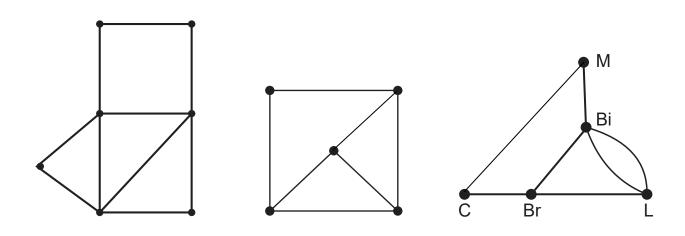
A graph is *connected* if for every pair of vertices there is a path that connects them.

Is the graph below connected? If not, how many components (sub-graphs) are there? Note that a component could consist of a vertex or vertices connected by edges

Euler's Theorem for a connected graph

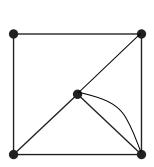
- 1. If the graph has no vertices of odd degree, then it has at least one Euler circuit and if a graph has an Euler circuit, then it has no vertices of odd degree.
- 2. If a graph has 2 vertices of odd degree, then there is at least one Euler path, but no Euler circuit. Any Euler path must start at a vertex with an odd degree and end at the other vertex of odd degree.
- 3. If the graph has more than two vertices of odd degree, then it does not have an Euler path.

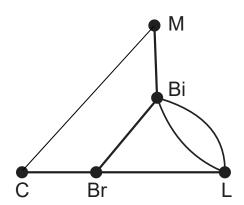
Determine whether the following graphs contain an Euler path, or Euler circuit, or neither.



Chinese postman problem: Cover all the edges at least once with the minimum cost.

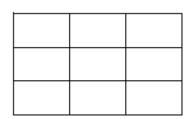
When you *Eulerize* a graph, you reuse edges as necessary to form an Euler circuit.

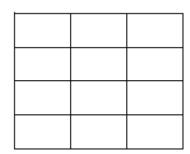




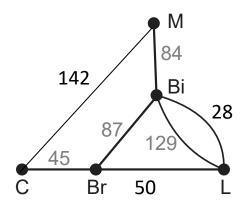
If a graph is *rectangular*, it is a group of rectangular blocks that form a larger rectangle.

One way to Eulerize a rectangular graph is to use an *edge-walker algorithm*. Starting at one vertex of the outer rectangle, reuse edges to each odd vertex that connects to the next vertex.

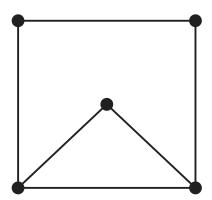




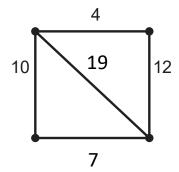
Edges of a graph may have an associated cost for traversing the edge. The graph has the distance between the cities in miles. What is the least cost to go from City Br to City M?



The cost of an edge may have any value – just watch the units given.

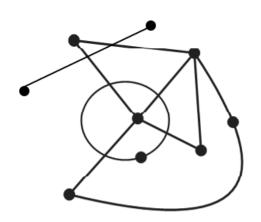


Eulerize the graph below at the lowest cost. The cost of an edge is the time to travel between the vertices in minutes.

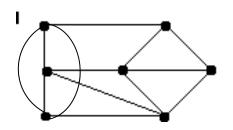


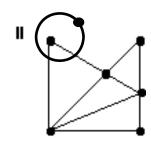
SAMPLE EXAM QUESTIONS FROM CHAPTER 1

- 1. Mark all true statements about the graph on the right:
- (A) The graph is connected.
- (B) The graph has 7 vertices.
- (C) The graph has 8 edges.
- (D) The graph has 9 vertices
- (E) None of these statements are true.



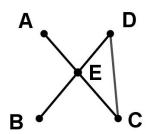
2. Which of the graphs below have Euler circuits?





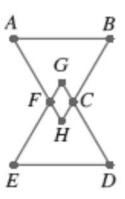
- (A) Only graph I
- (B) Only graph II
- (C) Both graph I and graph II
- (D) Neither graph have an Euler circuit
- (E) Need more information to determine the answer

3. In order to Eulerize the graph below, give the fewest number of edges that need to be duplicated.

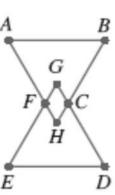


- (A) More than 4
- (B) 4
- (C) 3
- (D) 2
- (E) 1

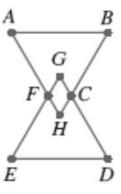
- 4. Classify the following: FGCHF.
 - (A) Not a path
 - (B) A path
 - (C) A circuit
 - (D) An Euler path
 - (E) An Euler circuit



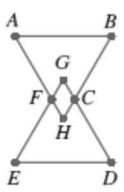
- 5. Classify the following: ABCFEDCBA.
 - (A) Not a path
 - (B) A path
 - (C) A circuit
 - (D) An Euler path
 - (E) An Euler circuit



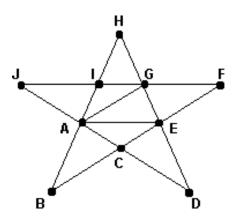
- 6. Classify the following: FABC.
 - (A) Not a path
 - (B) A path
 - (C) A circuit
 - (D) An Euler path
 - (E) An Euler circuit



- 7. Classify the following: FABCDEFGCHFGF.
 - (A) Not a path
 - (B) A path
 - (C) A circuit
 - (D) An Euler path
 - (E) An Euler circuit



8. What is the valence of vertex G in the graph below?



- 9. After a major natural disaster, such as a flood, hurricane, or tornado, many tasks need to be completed as efficiently as possible. For which situation below would finding an Euler circuit or an efficient Eulerization of a graph be the appropriate mathematical technique to apply?
 - (A) Rescuers visit every home to make sure no one is trapped.
 - (B) Road crews check all the bridges to make sure they are structurally sound.
 - (C) Oil company crews travel every pipeline checking for leaks.
 - (D) The internet provider responds to reports of outages.